Totals

2010-2011 GMT Reports for District (or Undistricted) District 31 E

-10 -20

-30

-40

-50

Jul/Aug/Sep

Current Year

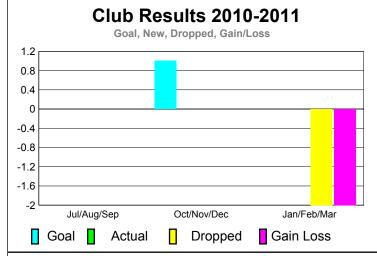
GMT: CARL HARRELL Location: NORTH CAROLINA GMT CA: 1

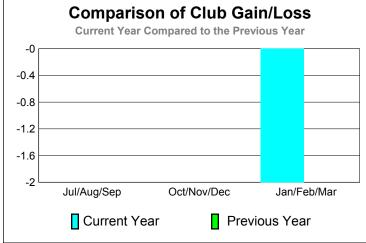
0

		<u>Club</u> 201		<u>Clubs</u> 2009-2010	
Month	New Club <u>Goal</u>	Actual New <u>Clubs</u>	Actual Dropped <u>Clubs</u>	Gain/ Loss of <u>Clubs</u>	Gain/ Loss of <u>Clubs</u>
Jul/Aug/Sep	0	0	0	0	0
Oct/Nov/Dec	1	0	0	0	0
Jan/Feb/Mar	0	0	-2	-2	0

-2

CLUBS





YTD Status Quo Clubs 2010-2011

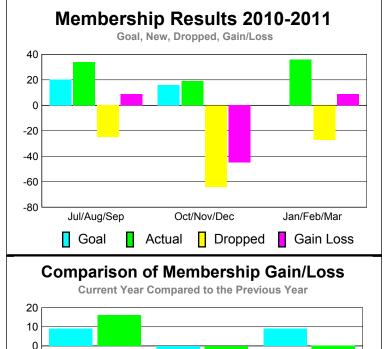
Status Quo Clubs Compared to Status Quo Members

6
4
2
0
-2
-4
-6

Jul/Aug/Sep Oct/Nov/Dec Jan/Feb/Mar

Status Quo Clubs Total Status Quo Members

• • • • • • • • • • • • • • • • • • • •							
<u> MEMBERSHIP</u>							
	<u> </u>	<u> Aember</u>	<u>Membership</u>				
		201	2009-2010				
			_				
	Net	Actual	Actual	Gain/	Gain/		
	Memb	New	Dropped	Loss of	Loss of		
Month	Goal	Memb	Memb	Memb	Memb		
Jul/Aug/Sep	20	34	-25	9	16		
Oct/Nov/Dec	16	19	-64	-45	-11		
Jan/Feb/Mar	0	36	-27	9	-4		
Totals	36	89	-116	-27	1		



Gender Comparison 2010-2011

Oct/Nov/Dec

Jan/Feb/Mar

Previous Year

